Finding new traits to improve cow genetic merit for fertility

Chris Burke, Susanne Meier & Claire Phyn

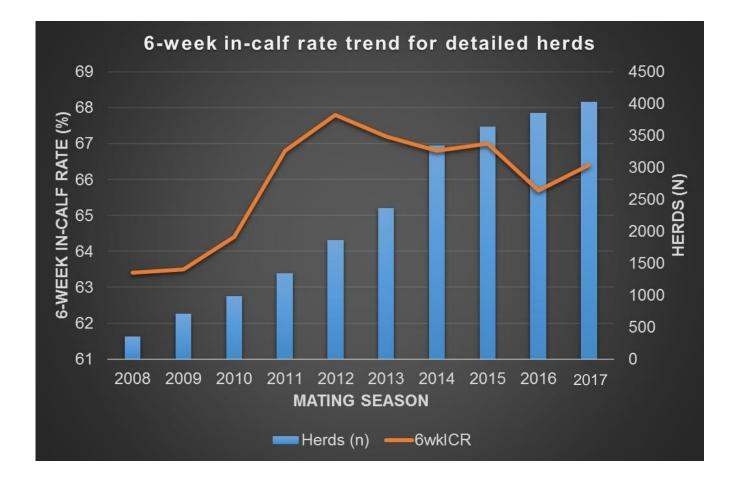
NDDT Conference, 3 April 2019, Whangarei



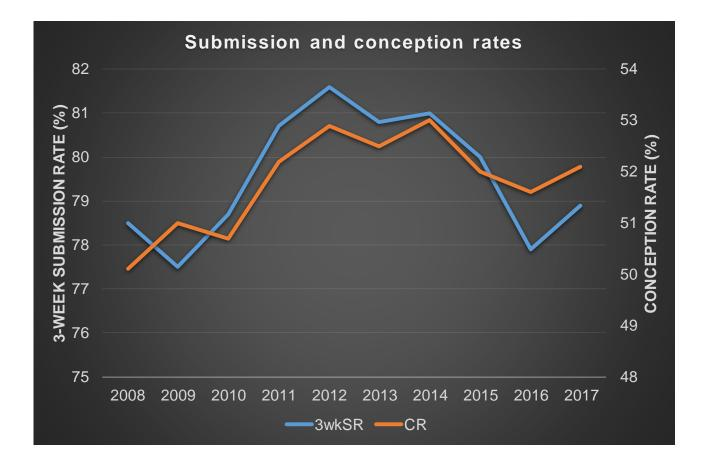
The "take homes"

- 1. The Fertility BV works; but,
- 2. Faster genetic gain is possible, if it was more accurate
- 3. New measures are being tested to achieve greater accuracy in the Fertility BV











The "Fertility Research" herd

- Contract mating for +5 vs. -5 Fertility BV, but balanced for other traits
- 640 heifer calves collected (≈ 9 d old)
- 550 heifers reared
- 481 1st lactation cows
- 345 2nd lactation cows



2015 2016/17 2017/18 - 19



Early measures





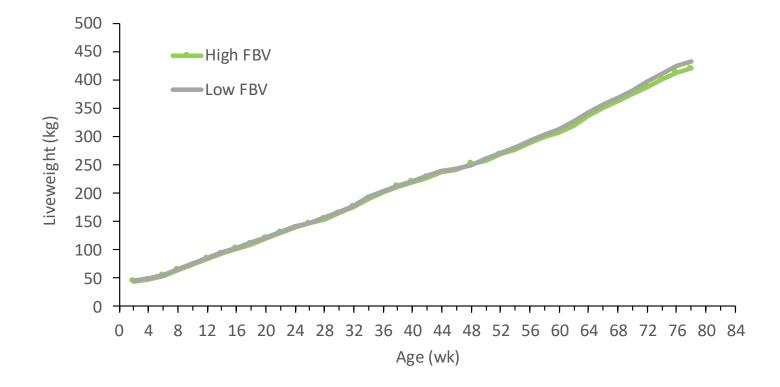




What did we find?

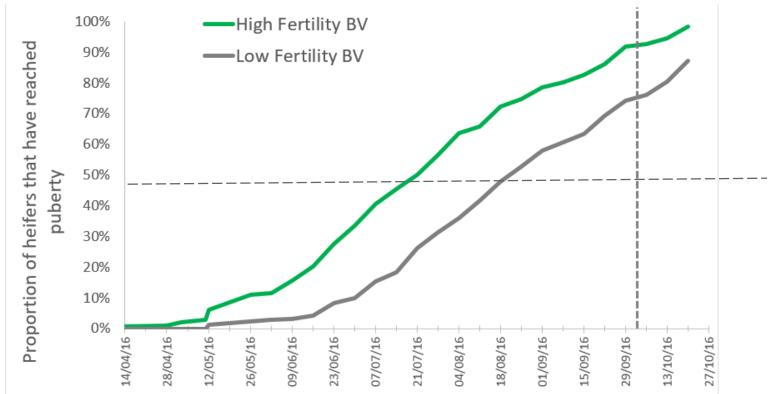


Liveweight





Puberty






Puberty measures

Trait	High FBV (275)	Low FBV (249)
Age at puberty	358 d	379 d
LWT at puberty	271 kg	296 kg
Percentage mature LWT	51%	55%





Heifer pregnancy





Heifer pregnancy

Reproductive outcomes	High FBV	Low FBV
3-wk in-calf rate	72%	63%
6-wk in-calf rate	90%	81%
Not-in-calf rate (14 wk mating)	2.2% (n=6)	6.4% (n=17)



6-week in calf rate



What does this mean



Accelerate genetic gain


- Puberty is predictive of genetic fertility
- Heifer pregnancy is predictive of genetic fertility





1st Lactation: Submission rates

Measures _(raw means) no intervention	High FBV (257)	Low FBV (224)	Diff
3-wk submission rate	87%	48%	39%
6-wk submission rate	95%	55%	40%





1st Lactation: in-calf rates

Measures (raw means)	High FBV (257)	Low FBV (224)	Diff
3-wk in-calf rate	55%	26%	29%
6-wk in-calf rate	67%	33%	34%
Not-in-calf rate (12 wks mating)	18%	42%	24%



What does this mean

- Two populations in Low Fertility BV group!!
 - Cycled (7 days later)
 - Did not cycle
- 'We' should have confidence in the Fertility BV

• Economics of reproduction:

34% 6-week in-calf rate gap & 25% not-in-calf rate gap Average size herd of 432 cows







Anogenital distance (AGD)

• AGD is normally distributed, highly variable & moderately heritable





J. Dairy Sci. 100:9815–9823
https://doi.org/10.3168/jds.2017-13033
© 2017, THE AUTHORS, Published by FASS and Elsevier Inc. on behalf of the American Dairy Science Association[®].
This is an open access article under the CC BY-NC-ND license (http://creativecommons.org/licenses/by-nc-nd/3.0/).

Characterization of anogenital distance and its relationship to fertility in lactating Holstein cows

M. Gobikrushanth,* T. C. Bruinjé,* M. G. Colazo,† S. T. Butler,‡ and D. J. Ambrose*†¹ ¹Department of Agricultural, Food and Nutritional Science, University of Alberta, Edmonton, AB, Canada T66 2P5 †Livestock Research and Extension Branch, Alberta Agriculture and Forestry, Edmonton, AB, Canada T6H 5T6 ‡Teagasc, Animal and Grassland Research and Innovation Centre, Moorepark, Fermoy, Co. Cork, Ireland P61 C996

Canadian HF - association with cow fertility



J. Dairy Sci. 102:1–10 https://doi.org/10.3168/jds.2018-15552 © American Dairy Science Association[®], 2019.

The relationship between anogenital distance and fertility, and genome-wide associations for anogenital distance in Irish Holstein-Friesian cows

M. Gobikrushanth,^{1,2} D. C. Purfield,² J. Kenneally,² R. C. Doyle,² S. A. Holden,² P. M. Martinez,² E. Rojas Canadas,² T. C. Bruinjé,¹ M. G. Colazo,³ D. J. Ambrose,^{1,3} and S. T. Butler²* ¹Department of Agricultural, Food and Nutritional Science, University of Alberta, Edmonton, AB, Canada T6G 2P5 ²Teagasc, Animal & Grassland Research and Innovation Centre, Moorepark, Fermoy, Co. Cork, Ireland, P61 C996 ³Livestock Research and Extension Branch, Alberta Agriculture and Forestry, Edmonton, AB, Canada T6H 5T6





2nd lactation: Submission rates

Measures _(raw means) no intervention	High FBV (204)	Low FBV (121)	Diff
3-wk submission rate	87%	55%	32%
6-wk submission rate	93%	64%	29%



- The pattern is repeating?
- Not all the 'poor fertility' cows were lost last year!



2nd Lactation: in-calf rates

Measures (raw means)	High FBV (204)	Low FBV (121)	Diff
3-wk in-calf rate	49%	27%	22%
6-wk in-calf rate	74%	39%	35%
Not-in-calf rate (11 wks mating)	13%	44%	31%



What's next?

- Targeting the <u>puberty</u> & <u>AGD</u> traits
- Large data sets scale-up to 5,000 heifers this Autumn
- Quality data target herds with very high quality recording
- Accurate, safe, practical method, and affordable!



The "take homes"

- 1. The Fertility BV works; but,
- 2. Faster genetic gain is possible, if it was more accurate
- 3. New measures are being tested to achieve greater accuracy in the Fertility BV



Support

Ministry of Business, Innovation and Employment (MBIE) funding DairyNZ Inc. funding AgResearch NZAEL

NS&C teams

- DairyNZ technicians
- DairyNZ farm staff
- Casual staff
- Animal Science



Industry support - LIC, CRV

Commercial entities

Technical experts

- National
- International

